




Elevation A: 2,731 sq.ft. Elevation B: 2,741 sq.ft. Elevation C: 2,731 sq.ft.

40 ft. design



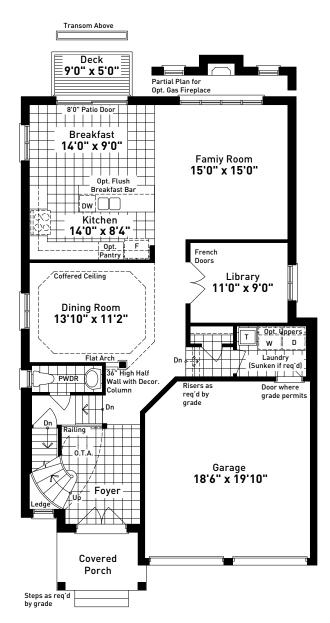




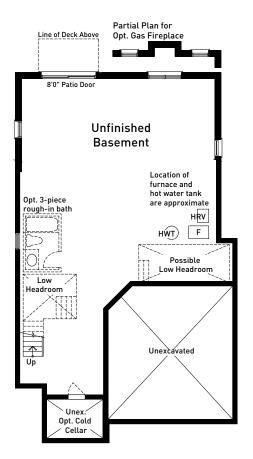


delparkhomes.ca

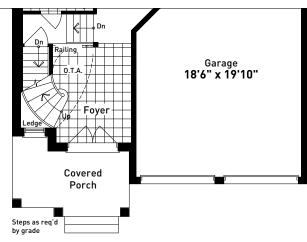
Elevation A: 2,731 sq.ft. | **Elevation B:** 2,741 sq.ft. **Elevation C:** 2,731 sq.ft.



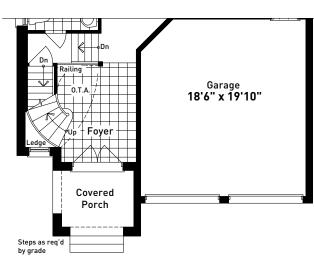
GROUND FLOOR PLAN ELEVATION A



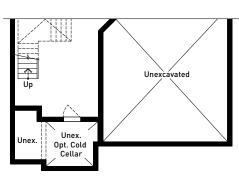
WALKOUT BASEMENT FLOOR PLAN ELEVATION A



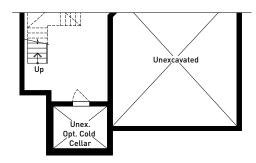
PARTIAL GROUND FLOOR PLAN ELEVATION B



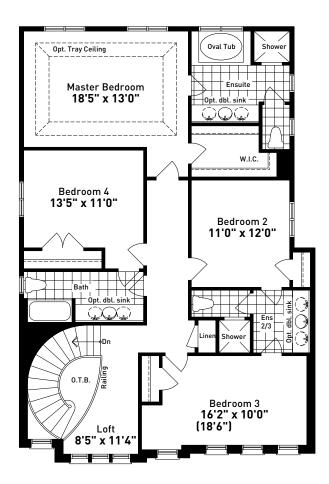
PARTIAL GROUND FLOOR PLAN ELEVATION C



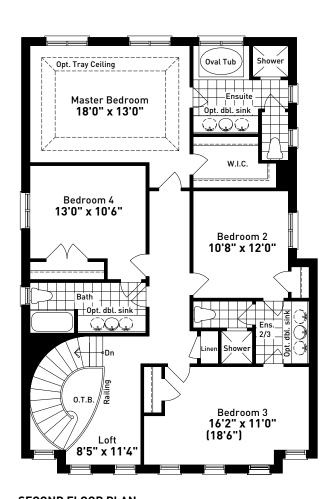
PARTIAL WALKOUT BASEMENT FLOOR PLAN ELEVATION B



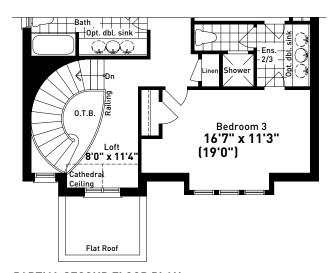
PARTIAL WALKOUT BASEMENT FLOOR PLAN ELEVATION C



SECOND FLOOR PLAN ELEVATION A



SECOND FLOOR PLAN ELEVATION B



PARTIAL SECOND FLOOR PLAN ELEVATION C





Elevation A: 2,731 sq.ft. Elevation B: 2,741 sq.ft. Elevation C: 2,731 sq.ft.

40 ft. design











delparkhomes.ca


Elevation A: 2,731 sq.ft. | **Elevation B:** 2,741 sq.ft. **Elevation C:** 2,731 sq.ft.




GROUND FLOOR PLAN ELEVATION A




WALKOUT BASEMENT FLOOR PLAN ELEVATION A




PARTIAL GROUND FLOOR PLAN ELEVATION B




PARTIAL GROUND FLOOR PLAN ELEVATION C




PARTIAL WALKOUT BASEMENT FLOOR PLAN ELEVATION B




PARTIAL WALKOUT BASEMENT FLOOR PLAN ELEVATION C



SECOND FLOOR PLAN ELEVATION A



SECOND FLOOR PLAN ELEVATION B



PARTIAL SECOND FLOOR PLAN ELEVATION C