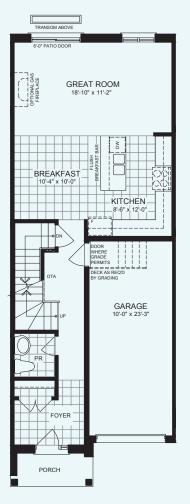


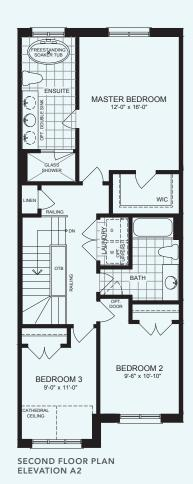


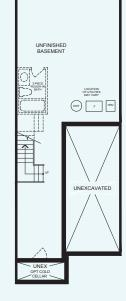
## **BARTLEY - INTERIOR**

ELEVATION A2 1,660 SQ.FT.



GROUND FLOOR PLAN ELEVATION A2





BASEMENT PLAN ELEVATION A2

